TSAT Transient Security Assessment Tool

TSAT is a software tool for transient security assessment of power systems. This tool is designed to meet the growing challenges facing the power industry resulting from the increased demand on the secure and relaible operation of power systems.



TSAT's extensive computational capabilities offer a "one-stop" solution to the transient security analysis problem.

Complemented by other tools in the DSATools[™] suite, namely PSAT (Powerflow & Short circuit Analysis Tool), VSAT (Voltage Security Assessment Tool), and SSAT (Small Signal Analysis Tool), TSAT helps accurately and completely assess transient security problems of power systems.

TSAT's core technology is a nonlinear timedomain simulation engine that is able to give accurate responses of large interconnected power systems following various types of disturbances. Built on this simulation engine is a set of security assessment modules that perform comprehensive evaluation for the system dynamic performance measured by NERC or comparable system planning and operation standards.

TSAT can be configured in either off-line or on-line mode, both of which share the same computation engine. With fast computation speed, advanced modeling capabilities, a rich set of analysis functions, and an easy-to-use interface, TSAT will surely be able to meet the requirements for the most demanding system studies.

APPLICATION SCOPE

TSAT provides analysis functions and modeling capabilities for the following applications:

- Transient stability analysis for large power grids with compliancy to NERC standards
- Transfer limit determination
- On-line transient security assessment
- IPP integration studies
- Analysis of renewable energy sources
- Cascading outage analysis
- Control design and tuning (with SSAT)
- Small signal stability studies (with SSAT)
- Voltage stability studies (with VSAT)
- Frequency stability analysis
- Design of special protection systems (SPS)
- Verification of device model and performance
- System restoration and black-start analysis
- Construction of system responses in postmortem incident analysis
- Generation of simulated PMU signals (with ePMU)
- Other



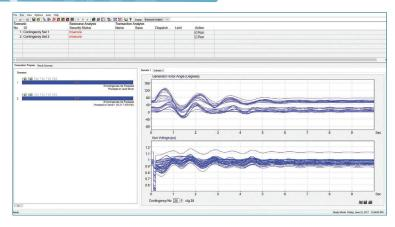
PRODUCT FEATURES:

- Powerful off-line analysis capabilities
- Readily configured with EMS for on-line use
- Selection of various security compliant with NERC standards
- Comprehensive modeling support
- Extensive contingency analysis features
- Stability-constrained transfer limit determination
- Case setup, model/data verification, and output analysis tools
- Scalable distributed computation engine
- Available add-on modules with extended application capabilities
- Possibility for hybrid simulations with an electromagnetic transient simulation engine

Powertech

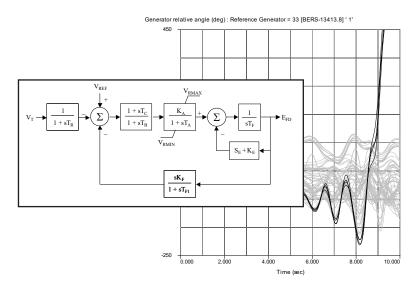
TSAT Transient Security Assessment Tool





SECURITY ASSESSMENT

- **Transient stability:** a transient stability index is provided with a choice of computation algorithms.
- **Damping:** the minimum damping of the dominant rotor angle oscillation in the system is computed.
- **Transient voltage:** violations are captured with custom under-voltage and over-voltage criteria.
- **Transient Frequency:** violations can be identified for a specified lower/upper range and rate of change limit.
- **Relay margin:** margins to relay operation on all monitored lines are computed.
- Application of security criteria is customizable for different regions of the system and contingencies.
- Alternative numerical integration methods are available.
- All contingencies can be ranked using any of the indices for scanning of large number of contingencies.



DETAILED CONTINGENCY ANALYSIS

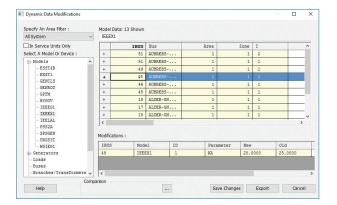
- Fully customized contingencies can be easily created with the user interface provided.
- For compliancy studies (such as NERC TPL), contingencies can be created by pre-set rules or by the add-on module Contingency Creator.
- Simulations can be early terminated to achieve fast computation speed.
- A wide selection of events can be simulated:
 - Faults of various types (three phase, single phase, two-phase-to-ground) at bus or on a branch
 - Branch (single, two, or three phase) tripping and reconnection, shunt switching, adding or modifying branch
 - Generator tripping, exciter or governor reference setpoint changes
 - Load shedding, load ramping, motor starting
 - Breaker-based switching operations
 - Pre-simulation outages and powerflow dispatches
 - Dependent contingencies

Scenario				Basecase Analy	reis		Transaction A	nalysis	
lo.	ID			Security Status			Name	Base	Dispatch Amount L
1	Base Case		1	insecure					
		m							
	and the group	esult Summary							
Scenari	io 1								
	There.	Are 44 Contingend	des For This Sc	enario.					
Cont. No.	Transient Stability Index	Damping Index (%)	Voltage Dun Drop (sec)	ation Index Rise (sec)	Status				Contingency Descri
19	-100.00	99.00	0.892	0.000	Insecure	ctg 19			
25	-100.00	99.00	0.933	0.000	Insecure	ctg 25			1
21	-99.33	99.00	0.763	0.000	Insecure	ctg 21			
33	-97.84	99.00	0.646	0.000	Insecure	ctg 33			
12	-46.59	99.00	0.954	0.000	Insecure	ctg 12			
20	-21.85	99.00	1.392	0.000	Insecure	ctg 20			
14	-21.32	99.00	1.213	0.000	Insecure	ctg 14			
26	-7.36	99.00	0.846	0.000	Insecure	ctg 26			
13	11.14	14.57	1.100	0.000	Insecure	ctg 13			
23	11.58	4.13	0.571	0.000	Insecure	ctg 23			
16	16.56	4.29	0.596	0.000	Insecure	ctg 16			
27	30.59	4.18	0.463	0.000	Insecure	ctg 27			
22	30.68	18.09	1.042	0.000	Insecure	ctg 22			
	30.80	99.00	0.000	0.000	Secure	cta 1			

DETERMINATION OF STABILITY LIMITS

TSAT can help determine stability limits in a system:

- Very flexible power transfer definition (one- or twodimension), based on the source-sink concept.
- Different stability limit search strategies, including manual, binary, and fully automatic.
- Forward and backward limit searches.
- Built-in powerflow dispatcher and solver.



- Determination of the maximum transfer capability on an interface, based on any or a combination of all available security criteria.
- Limit determination philosophy consistent with the similar functions in VSAT and SSAT; thus results are comparable.

MODEL LIBRARY

TSAT supports a comprehensive model library, including the following conventional models:

- Generator: from classical to two-axis 6th order models.
- **Excitation system:** all IEEE standard exciter/AVR and PSS models and common extended models.
- **Speed governing system:** all IEEE standard models and common extended models.
- **Relay:** under-voltage/frequency load shedding, switchable shunts, distance relay.
- **Load:** ZIP model, voltage/frequency dependent model, induction motor, and composite load model.

Among the advanced modeling capabilities, TSAT supports:

- **User-defined modeling:** function block and connectivity-based UDM approach with capability to interface with user-written control blocks.
- Renewable energy source models: wind turbines, photovoltaic plants, storage devices, etc.
- **FACTS model library:** SVC/SVS, TCBR, STATCOM, TCSC, SSSC, TCMCT, TCPST.
- HVDC model library: two- and multi-terminal HVDC models (LCC and VSC), DC grid modeling, converterbased FACTS models.

scription ctg 6 nulation Length: 10.000 Seconds V					
witching Commands:					
Integration RK4	Add	Faults	>	Three Phase Fault At Bus	
Plot 5 Steps Report 999 Steps	Insert	Network	>	Three Phase Fault On Line	
Step Size 0.25 Cycles		Generator	>	One Phase To Ground Fault At Bus	
/	Modify	Load	> > >	One Phase To Ground Fault On Line	
At Time 0.1 Seconds	Delete	Simulation		Two Phase To Ground Fault At Bus	
Three Phase Fault At Bus ;25		Miscellaneous		Two Phase To Ground Fault On Line	
After 6 Cycles Clear Three Phase Fault				Clear Three Phase Fault	
Remove Line ;25 ;23 ;1				Clear Three Phase Fault On Line At Near End	
				Clear Three Phase Fault On Line At Far End	
				Clear One Phase To Ground Fault	
Application Of The Contingency Basecase Analysis O Yes No				Clear One Phase To Ground Fault On Line At Near End	
Basecase Analysis O Yes O No Transaction Analysis O Yes O No				Clear One Phase To Ground Fault On Line At Far End	
				Clear Two Phase To Ground Fault	
	1			Clear Two Phase To Ground Fault On Line At Near End	
Cancel OK				Clear Two Phase To Ground Fault On Line At Far End	
				Apply Stuck Breaker	
				Apply Normal Clearing At Bus	
				Apply Normal Clearing At Near End	
				Apply Normal Clearing At Far End	
				And Data difference	

• Extended term simulation model library: OEL, ULTC. Special Protection System (SPS) models.

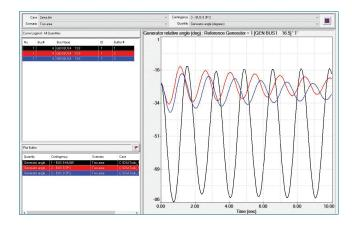
TSAT supports network and data in the node/breaker format.

ANALYSIS RESULTS MONITORING

A wide selection of system quantities can be monitored during simulations, including:

- **Generator:** angle, speed, voltage, mechanical and electrical power, field voltage, etc.
- **Bus:** voltage, angle, frequency.
- Branch: power, current, apparent impedance.
- Load: power, voltage.
- **Other:** generator state variables, motor/FACTS/HVDC quantities, UDM block outputs, branch interface quantities, regional quantities, etc.

Quantities to be monitored can be customized, and system monitoring can be specified using a number of options.



Powertech

CASE SETUP AND OUTPUT ANALYSIS

- Connection to PSAT for examining, modifying, and solving powerflow.
- Connection to UDM Editor for creating, examining, and modifying user-defined models.
- Different levels of details for examining base case and transfer analysis results.
- Comprehensive output analysis module (DSAOA) that creates various types of plots and output reports.
- DSAOA plotting module for extensive studies of simulations, with flexible plotting options:
 - Highly customizable x-t and x-y plots.
 - Batch plotting capability based on scripting language.
 - Data and graphics importing/ exporting facilities (ASCII text, MS Office, and Postscript).
 - Study tools such as relay analysis, case comparison, curve statistics, and detailed Prony analysis.

OTHER POWERTECH SERVICES

- Licensing of the power system analysis software package DSA*Tools*™
- Licensing of other software products for utility applications
- Implementation of on-line dynamic security assessment (DSA) systems
- Development of custom software systems
- Development of models for use in power system analysis
- Generator field testing, model development and validation
- Training

OTHER FEATURES

- Capability to integrate, through the DSA Manager[™] module, with EMS for on-line dynamic security assessment.
- Generation of simulated PMU signals in IEEE C37.118 format from near real-time simulations with the add-on module ePMU.
- Creation of the complete contingency set automatically according to NERC TPL standard with the add-on module Contingency Creator.
- Possibility of performing hybrid simulations with an electromagnetic transient simulation engine (such as RTDS).
- Power system components can be identified using bus numbers, bus names, or equipment names.
- Model and data verification tools:
 - Exciter/governor/renewable generator step response simulations.
 - No disturbance test simulation.
 - Injection of bus V magnitude/frequency curves ("playback simulations").
- Technical consultancy studies including
 - Development of power system base cases
 - System planning and operation studies
 - Facility (including renewables) interconnection studies
 - Compliancy studies (such as NERC TPL, CIP, UFLS, etc.)
 - Post-mortem analysis of system disturbances

- Case archive feature to store or share study cases.
- Snapshot feature to pack a simulation for later continuation of the simulation.
- Data conversion tool to import powerflow and contingency data in third-party formats including PSS/E, PSLF, BPA, etc.
- Distributed computation to enable simultaneous simulations of multicontingency/scenario cases on multiple servers, or multiple CPU cores.
- Analysis of power systems of up to 100,000 buses and 15,000 generators.
- Runs on MS Windows 7/10/server 2012 R2/server 2016

ABOUT POWERTECH LABS

Powertech Labs Inc. is one of the largest testing and research laboratories in North America, situated in beautiful British Columbia, Canada. Our 11-acre facility offers 15 different testing labs for a one-stop-shop approach to managing utility generation, transmission and distribution power systems.

Outside of the utilities industry, Powertech provides routine testing capabilities, product development, research and consulting services to support an array of industrial-type operations, electrical equipment manufacturers and automotive original equipment manufacturers.

www.powertechlabs.com



FOR MORE INFORMATION CONTACT:

Xi Lin - 604.590.6652 Director, Power Systems xi.lin@powertechlabs.com dsainfo@powertechlabs.com www.dsatools.com

Powertech